

Brookline High School

School Staff Spring 2019



Report created by Panorama Education



Summary

Topic Description	Results	Compa	Comparison	
District Climate	54% 0 since last survey	50%	Brookline Public Schools	
Educating All Students	75% ▲1 since last survey	73%	Brookline Public Schools	
Feedback	39% △9 since last survey	30%	Brookline Public Schools	
Professional Learning	33% △2 since last survey	38%	Brookline Public Schools	
School Climate	67% ▼1 since last survey	67%	Brookline Public Schools	
School Leadership	56% ▼3 since last survey	54%	Brookline Public Schools	
Staff-Family Relationships	64% •2 since last survey	72 %	Brookline Public Schools	



Staff-Leadership Relationships	65% 4 since last survey	68%	Brookline Public Schools
Teaching Efficacy	62%	63%	Brookline Public Schools
	▼ 1 since last survey		

168 responses

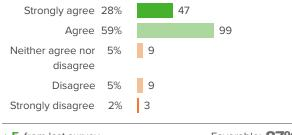


District Climate

Your average	Change
54 %	0
168 responses	since last survey

How did people respond?

Q.1: At work I have the opportunity to do what I do best every day.

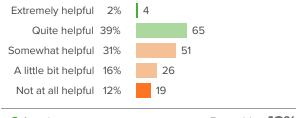


Favorable: 87% 5 from last survey

Q.2: How helpful are district leaders in providing the support you need to do your job well?

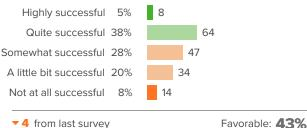
50% Brookline Public Schools

District average:

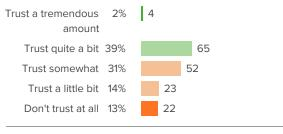


▲ 6 from last survey Favorable: 42%

Q.3: How successful are district leaders in communicating important information to staff?



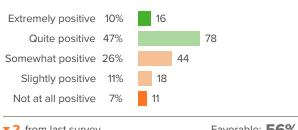
Q.4: To what extent do you trust the district leaders to do what they say they will do?



▼ 5 from last survey

Favorable: 42%

Q.5: Overall, how positive is the working environment in the district as a whole?



2 from last survey

Favorable: 56%



Educating All Students

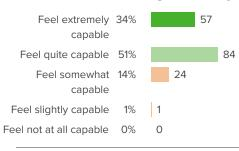
75% Change

75% 168 responses since last survey

District average: **73%** Brookline Public Schools

How did people respond?

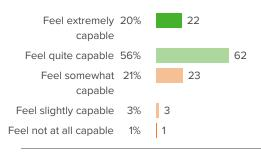
Q.1: To what extent do you feel capable of interacting with students at this school who are from a different racial and/or cultural background from your own?



▼ 4 from last survey

Favorable: 85%

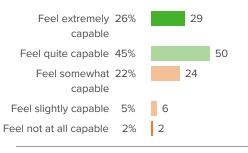
Q.2: When an issue of diversity arises in your class, to what extent do you feel capable of addressing the situation?



▲ 4 from last survey

Favorable: **76%**

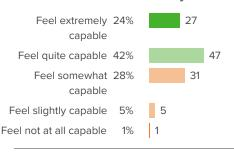
Q.3: To what extent do you feel capable of incorporating material about people from different racial or cultural backgrounds into your curriculum?



▲ 2 from last survey

Favorable: 71%

Q.4: To what extent do you feel capable of having conversations about race with your students?



▲ 0 from last survey

Favorable: **67%**

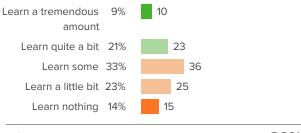


Feedback



How did people respond?

Q.1: How much do you learn from the teacher evaluation processes at your school?



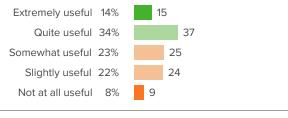
▲ 8 from last survey Favorable: **30%**

Q.2: How useful do you find the feedback you receive on your teaching?

30%

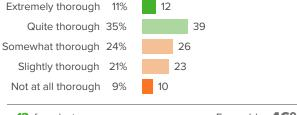
Brookline Public Schools

District average:



▲8 from last survey Favorable: 47%

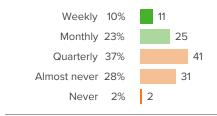
Q.3: At your school, how thorough is the feedback you receive in covering all aspects of your role as a teacher?



▲ 13 from last survey

Favorable: 46%

Q.4: How often do you receive (formal or informal) feedback on your teaching?



▲ 8 from last survey Favorable: 33%

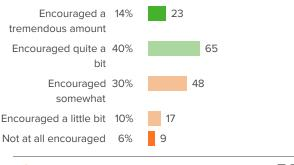


Professional Learning



How did people respond?

Q.1: At this school, to what extent are your ideas and suggestions for improvement encouraged?

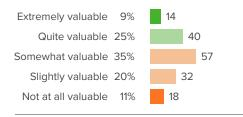


▼3 from last survey

Favorable: **54%**

Q.2: How valuable are the professional development opportunities that are organized by this school (or, for BHS teachers, department)?

38%



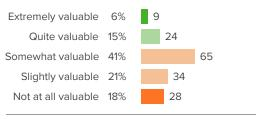
District average:

▲ 5 from last survey

Favorable: 34%

Brookline Public Schools

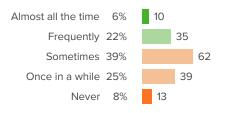
Q.3: How valuable are the professional development opportunities that are organized by district staff?



▼ 2 from last survey

Favorable: 21%

Q.4: How often do your professional development opportunities help you explore new ideas?

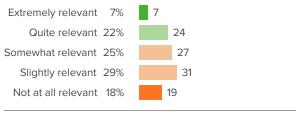


▲ **5** from last survey

Favorable: 28%



Q.5: How relevant have your professional development opportunities been to the content that you teach?



▲ 5 from last survey Favorable: 29%



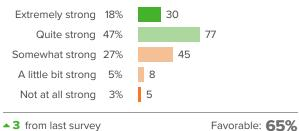
School Climate



District average: Brookline Public Schools

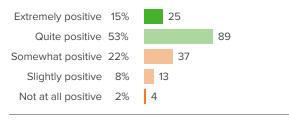
How did people respond?

Q.1: To what extent does this school have a strong sense of community?



▲ 3 from last survey

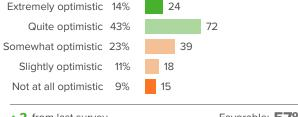
Q.2: Overall, how positive is the working environment at this school?



▲ 1 from last survey

Favorable: 68%

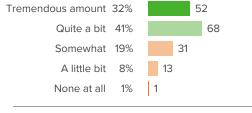
Q.3: How optimistic are you that this school will continue to improve?



▲ 2 from last survey

Favorable: 57%

Q.4: To what extent is there a culture of collaboration among educators in their school?



4 from last survey

Favorable: 73%

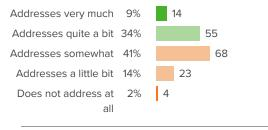
Q.5: How respectful are the relationships between staff and students at this school?



▲ 5 from last survey

Favorable: 78%

Q.6: How well does this school address matters related to students' socioeconomic status?

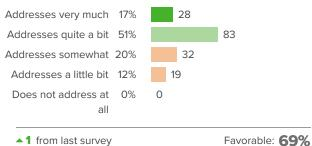


2 from last survey

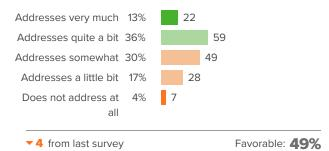
Favorable: 42%



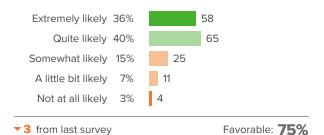
Q.7: How well does this school address matters related to students' race/ethnicity?



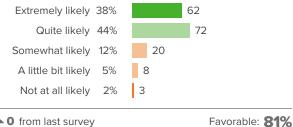
Q.8: How well does this school address matters related to students' disabilities?



Q.10: If a friend or colleague were looking for a teaching job, how likely would you be to recommend this school to them?

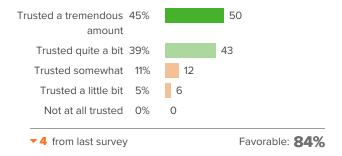


Q.9: If a friend or colleague were looking for a school to send their children, how likely would you be to recommend this school to them?



▲ 0 from last survey

Q.11: To what extent are teachers at this school trusted to teach in the way they think is best?



Page 10 of 14 | This report was created on Friday, May 17, 2019

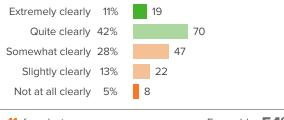


School Leadership



How did people respond?

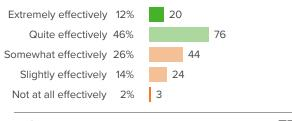
Q.1: How clearly do school leaders communicate and reinforce their goals for this school?



▼ 11 from last survey

Favorable: 54%

Q.2: How effectively do school leaders communicate important information to staff?



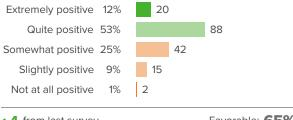
▼ 12 from last survey

District average:

Favorable: 57%

Brookline Public Schools

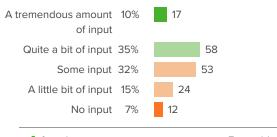
Q.3: How positive is the culture of this school?



▲ 4 from last survey

Favorable: 65%

Q.4: When the school (or, for BHS teachers, department) makes important decisions, how much input do staff members have?



▲ 4 from last survey

Favorable: 46%



Staff-Family Relationships

Your average Change

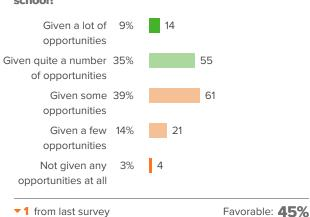
64%

168 responses since last survey

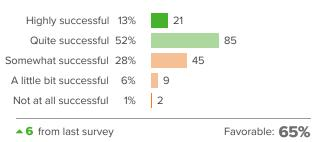
District average: **72%** Brookline Public Schools

How did people respond?

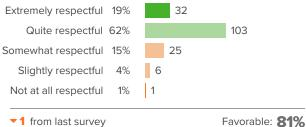
Q.1: To what extent are parents/guardians given opportunities to be meaningfully involved at this school?



Q.2: How successful is this school in communicating with students' families?



Q.3: At this school, how respectful are the parents towards you?



Favorable: **81%**



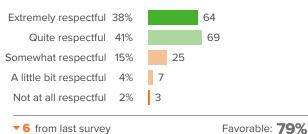
Staff-Leadership Relationships



District average: **68%** Brookline Public Schools

How did people respond?

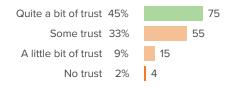
Q.1: How respectful are this school's leaders towards you?



and staff?

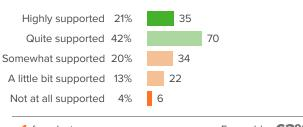
A tremendous amount 11% 18 18 of trust

Q.2: How much trust exists between school leaders



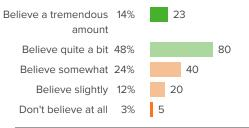
▼8 from last survey

Q.3: To what extent do you feel supported by this school's leaders?



▼1 from last survey Favorable: **63%**

Q.4: To what extent do you believe this school's leaders will do what they say they will do?



▼1 from last survey

Favorable: 61%

Favorable: 56%



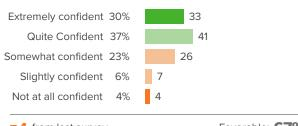
Teaching Efficacy



District average: Brookline Public Schools

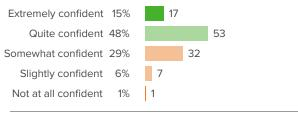
How did people respond?

Q.1: How confident are you that you can meet the learning needs of students with disabilities?



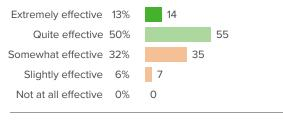
Favorable: 67% 4 from last survey

Q.2: How confident are you that you can move through material at a pace that works well for each of your students?



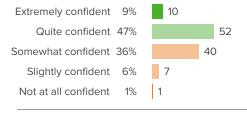
4 from last survey Favorable: 64%

Q.3: How effective do you think you are at managing particularly disruptive classes?



▲ 5 from last survey Favorable: 62%

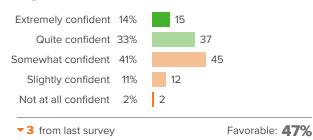
Q.4: How confident are you that you can engage students who typically are not motivated?



▲ 3 from last survey

Favorable: 56%

Q.5: How confident are you that you can meet the learning needs of students whose first language is not **English?**



Q.6: How confident are you that you can meet the learning needs of your most advanced students?

